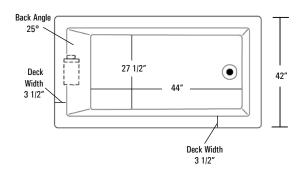


HOTSOAK 94

HOTSOAK MODEL # AI36AIR6642HS







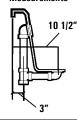


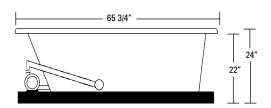


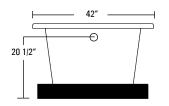












SPECIFICATIONS:

GENERAL SPECIFICATIONS:

Tub Size 65 3/4" x 42" x 24"

167 cm x 107 cm x 61 cm

44" long

27 1/2" wide

21" interior depth

Maximum Water Depth 17"

Bathing Well

Shipping Weight 188 lbs. / 85 kg **Tub Weight Filled** 1072 lbs. / 486 kg **Tub Only Weight** 104 lbs. / 47 kg Weight with Equipment 114 lbs. / 52 kg Gallons to Overflow 115 gal. / 435 L

ELECTRICAL SPECIFICATIONS:

Pump 1/15 HP; 1.3 AMP; 110V 1.5 kW; 12.5 AMP; 110V Heater 20 AMP; 110V, separate circuit Requirements required protected w/ Class A GFCI

STANDARD EQUIPMENT:

Aquatic Quality Features:

- 1.5 kW Inline Maintenance Heater
- Run-Dry Pump with 20-Minute Timer
- 2 Circulation Portal Covers
- Bath-Side On/Off Electronic Button
- "Quiet Pad" Anti-Vibration Pump Mount for Quiet Operation
- Slip Resistant Floor
- Pre-leveled ABS Support Base
- Heat-bent Rigid PVC Piping for Optimum Sanitary Conditions
- Durable, Easy to Clean, Lucite® Cast Acrylic Surface
- Available in 8 Standard No-Charge Colors

UL & IAPMO Listed, Factory Tested Limited Lifetime Warranty

OPTIONAL EQUIPMENT:

- Chromatherapy*
- Comfort Pillow Oval or Rectangle
- **Bolt-On Grab Bars**
- White, Biscuit, Chrome, Polished Brass, Gold, Polished Nickel, Satin Nickel or Oil Rubbed Bronze
- · Lift & Turn Waste and Overflow
 - Chrome, Polished Brass, Gold, Polished Nickel, Satin Nickel or Oil Rubbed Bronze
- · Cable Drive Waste and Overflow
 - Chrome, Polished Brass, Gold, Polished Nickel, Satin Nickel, Oil Rubbed Bronze or Color Matched (Bone, White and Biscuit Only)
- Chromatherapy
- Integral Tiling Flange (Customer must specify which side(s) should receive flange)
- · Color Matched Acrylic Skirt
- · Premium Colors

All acrylic colors featured by Aquatic match the industry's leading fixture manufacturers.

*This whirlpool will need to be hard wired to the breaker box.

Fax-On-Demand **Document # 1319**



Three outlets will be supplied on the whirlpool.

The manufacturer accepts a 1/4" variance. There are variations on each tub and specifications are subject to change as we improve upon our product as required. The dimensions needed for site preparation and structure building should be measured from the tub; Aquatic Industries, Inc. assumes no responsibility for preparatory work.